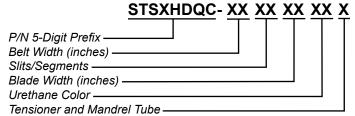


# Martin<sup>®</sup> QC1<sup>™</sup> Cleaner XHD STS



#### NOMENCLATURE



#### SLITS/SEGMENTS

11: no slits or segments10: segments only01: slits only00: slits & segments

#### **TENSIONER**

T: Martin<sup>®</sup> STS Tensioner Blank: No Tensioner or Mandrel Tube

#### URETHANE COLOR B1: Black

BR: Brown CL: Tan GR: Green NB: Navy Blue CY: Yellow with Beads YL: Yellow Blank: Orange

### NOTES

Normal blade length is belt width less 6 in. (150 mm). For belts with a 45° trough or where material is centered on belt, customer should consider a blade that is belt width less 12 in. (300 mm). This is because belt edges may not require cleaning, and blade-to-belt friction in these areas may lead to premature wear of cleaner and/or belt. The <u>Martin<sup>®</sup> QC1<sup>™</sup> Cleaner XHD STS</u> tackles the tough jobs. Designed for rugged conditions, this sturdy cleaner's stainless steel mandrel allows the blade cartridge to be serviced without confined space entry or breaking the safety plane. Changing the blade is a simple one-pin operation, making replacement of a worn blade a safe and simple procedure.

The Martin<sup>®</sup> QC1<sup>™</sup> Cleaner XHD STS includes a Martin<sup>®</sup> STS Tensioner to maintain proper cleaning pressure while minimizing the need for adjustment.

#### BENEFITS

Safe To Service

The blade can be replaced from outside the chute wall or the conveyor structure without breaking the safety plane.

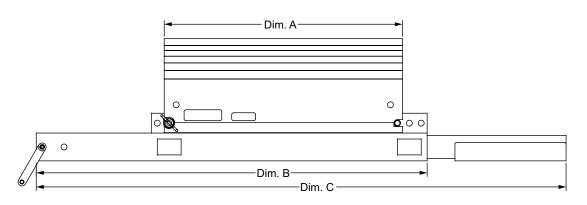
- Fast Blade Change Cuts Service Expense One-pin blade replacement makes blade replacement a fast and easy operation.
- Matched Tensioner Maintains Consistent Cleaning Martin<sup>®</sup> QC1<sup>™</sup> Cleaner XHD STS and Martin<sup>®</sup> STS Tensioner are system-engineered to preserve the cleaning edge from high belt speeds and multiple splices.
- Curved Blade Provides Consistent Cleaning Patented "CARP" (Constant Angle Radial Pressure) design maintains cleaning performance through all stages of blade life.
- Rugged Construction Suits Tough Conditions Mainframe of rugged 3/8-in. (9.5-mm) thick DOM steel tubing has steel bar backbone. Aluminum extrusion in blade base holds cleaner snugly to backbone.
- Blade Materials Match Application Martin Engineering's urethane expertise provides blades to suit standard, high-temperature, or high-abrasion conditions.
- The Most Cleaner, the Least Investment Economical pre-cleaner and tensioner system combines effective cleaning, durable life, and low-maintenance requirements.

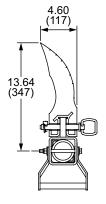
**Problem Solved**<sup>™</sup> GUARANTEED!

# TECHNICAL DATA SHEET

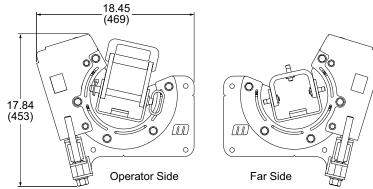
Part Number STSXHDQC-XXXXXXX (belt width less 6 in.)								
Part Number	Belt Width in (mm)		Dim. A Blade in (mm)		Dim. B Mainframe in (mm)		Dim. C Mandrel in (mm)	
STSXHDQC-24XX18	24	(610)	18	(457)	37.25	(946)	54.75	(1391)
STSXHDQC-30XX24	30	(762)	24	(610)	43.25	(1099)	60.75	(1543)
STSXHDQC-36XX30	36	(915)	30	(762)	49.25	(1251)	66.75	(1695)
STSXHDQC-42XX36	42	(1067)	36	(915)	55.25	(1403)	72.75	(1848)
STSXHDQC-48XX42	48	(1219)	42	(1067)	61.25	(1556)	78.75	(2000)
STSXHDQC-54XX48	54	(1372)	48	(1219)	67.25	(1708)	84.75	(2153)
STSXHDQC-60XX54	60	(1524)	54	(1372)	73.25	(1861)	90.75	(2305)
STSXHDQC-66XX60	66	(1676)	60	(1524)	79.25	(2013)	96.75	(2457)
STSXHDQC-72XX66	72	(1829)	66	(1676)	85.25	(2165)	102.75	(2610)
Part Number STSXHDQC-XXXXXXXXX (belt width less 12 in.)								
STSXHDQC-24XX12	24	(610)	12	(305)	37.25	(946)	54.75	(1391)
STSXHDQC-30XX18	30	(762)	18	(457)	43.25	(1099)	60.75	(1543)
STSXHDQC-36XX24	36	(915)	24	(610)	49.25	(1251)	66.75	(1695)
STSXHDQC-42XX30	42	(1067)	30	(762)	55.25	(1403)	72.75	(1848)
STSXHDQC-48XX36	48	(1219)	36	(915)	61.25	(1556)	78.75	(2000)
STSXHDQC-54XX42	54	(1372)	42	(1067)	67.25	(1708)	84.75	(2153)
STSXHDQC-60XX48	60	(1524)	48	(1219)	73.25	(1861)	90.75	(2305)
STSXHDQC-66XX54	66	(1676)	54	(1372)	79.25	(2013)	96.75	(2457)
STSXHDQC-72XX60	72	(1829)	60	(1524)	85.25	(2165)	102.75	(2610)

## MARTIN<sup>®</sup> QC1<sup>™</sup> CLEANER XHD STS, P/N STSXHDQC-XXXXXXXXX





## MARTIN<sup>®</sup> STS TENSIONER, P/N 39100



**Problem Solved**<sup>™</sup> GUARANTEED!

Form No. L3997-06/14 © Martin Engineering Company 2014

# TECHNICAL DATA SHEET

## INSTALLATION AND MOUNTING

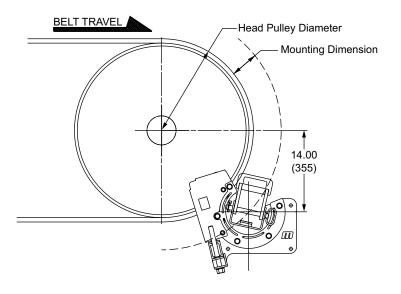
## Installation Recommendations:

	24 in. – 30 in. (609.6 – 762 mm)		
Maximum Belt Speed	1200 fpm (6 m/s)		

### **Mounting Location:**

Head Pulley Diameter*	Mounting Dimension		
16 in. (400 mm)	5.75 (146)		
20 in. (500 mm)	5.50 (140)		
24 in. (600 mm)	5.25 (133)		
28 in. (700 mm)	5.00 (127)		
30 in. (750 mm)	4.75 (120)		

\* includes belt and lagging



### REPLACEMENT BLADE

P/N	P/N Nomenclature	Urethane Options
35897- <mark>XX</mark> X X XX XX	XX = belt width in inches	OR = Orange
	X = option for slits	CL = Tan
	$\times$ = option for segments	NB = Navy Blue
	XX = blade width in inches	BR = Brown
	XX = blade color and material	GR = Green
		YL = Yellow

## FREQUENTLY ASKED QUESTIONS

- My Pre-Cleaner keeps flipping through. What is wrong? The mounting location may be too far away from the belt. Relocate to the proper mounting location. Replace the mainframe or end weldments if they are bent. Check set screws to determine if they are tight. Retighten if necessary.
- My Pre-Cleaner is wearing more in the center of the blade. The blade is too wide for this application. Replace with a shorter length blade.



Martin Engineering USA One Martin Place Neponset, IL 61345-9766 USA 800 544 2947 or 309 852 2384 Fax 800 814 1553 www.martin-eng.com

COMPANY WITH QUALITY SYSTEM CERTIFIED BY DNV = ISO 9001:2008 =

Problem Solved<sup>™</sup> GUARANTEED!

Form No. L3997-06/14 © Martin Engineering Company 2014